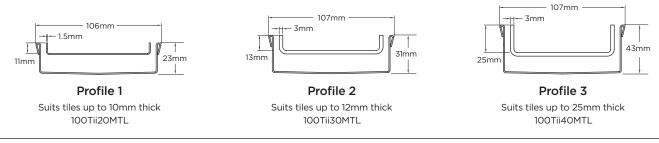
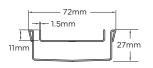
Order and Quote Form Made-to-Length Tile Insert Drain



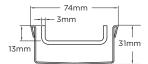
Tray Profiles 100 Range



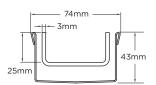
65 Range



Profile 4 Suits tiles up to 10mm thick 65Tii25MTL

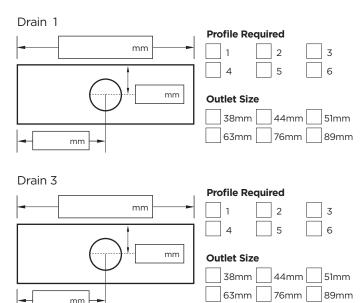


Profile 5 Suits tiles up to 12mm thick 65Tii30MTL



**Profile 6** Suits tiles up to 25mm thick 65Tii40MTL

## Specify Size, Outlet and Profile Required



Drain 2 **Profile Required** mm 2 1 3 5 6 4 mm **Outlet Size** 38mm 44mm 51mm 76mm 63mm 89mm mm

## Please Note

Fast 3 day dispatch: Up to 9000mm total. Maximum 3 outlets total across all drains. Fast 5 day dispatch: Up to 15000mm total. Maximum 5 outlets total across all drains. If ordering additional items on the same purchase order, please refer to quote or contact Stormtech for your lead time, as the fast 3/5 day dispatch may not apply. See AS3500 standard & local regulator for specific outlet/drain requirements. Outlet Size must be smaller than selected Range's width. MND grate style not available with Profiles 2 or 4.

Made-to-Length (MTL) minimum charge of 800mm.

Inserts longer than 1200mm are supplied in multiple sections. Channels are maximum 3000mm in one piece, channels over 3000mm supplied in multiple sections with joiner. Orders received after 11am are processed as next working day.

Stainless Steel Grade is 316 unless specified. +/- 2mm tolerance on dimensions.

Full Name	Email Address	Email Address	
Company Name	Order Number	Stormtech Quote Number	
Telephone	Signature		

## stormtech.com.au