## SD90 Slot Drain Installation



## Paving installation

DRAIN FORM 3m long, heavy duty UPVC.

with 20 slots (23 x 130) into pipe.

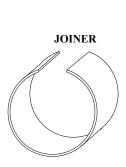
INSERT colour beige, UV stable UPVC.

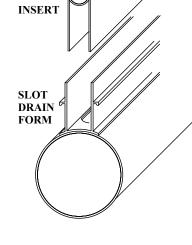
Drill holes with dowel bit or pre-drilled.

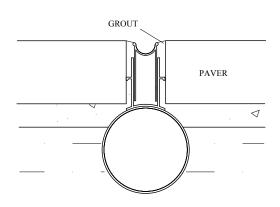
- 1. Glue joiner around pipes & secure with tie wire.
- 2. Use standard 90mm pipe fittings for bends etc.
- 3. Provide assess to drain pipe for cleaning.
- 4. Allow 5mm expansion gap, between Inserts.
- 5. Secure drain, or it will float & move when concreting.
- 6. Lay pavers hard up against Insert, on morter bed.
- 7. Finish concrete/paving 2mm above Insert.

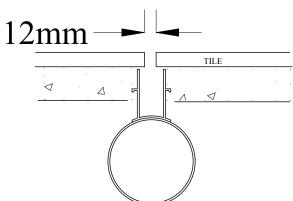
INTAKE


10mm holes @ 50mm0.7 L/s. metre 13mm holes @ 50mm1.1.0 L/s. metre 12mm Open slot = 2.0 L/s. metre 25mm Open slot = 4.0 L/s. metre











e info@stormtech.com.au, w www.stormtech.com.au